

& WATERHOG™ FASHION

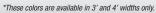
- 24 oz/sq yd solution dyed polypropylene fabric is highly stain resistant
- SBR rubber backing contains 20% recycled rubber from car tires
- Bi-level surface effectively removes and stores dirt and moisture beneath shoe level until cleaning
- Rubber reinforced face nubs prevent pile from crushing, extending the performance life of the product
- Unique "Water Dam" allows the Waterhog mat to hold up to 1½ gallons of water per square yard; water and dirt stay on the mat
- Anti-Static and certified slip resistant by National Floor Safety Institute
- Available with cleated backing for placement on carpet, smooth backing for hard floor surfaces or Anchor Safe backing* for maximum movement control on hard surfaces
- Recommended for commercial buildings, hotels, restaurants, healthcare facilities, office buildings and more






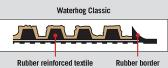


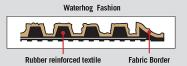




ENTRANCE/SCRAPER-WIPER/INDOOR-OUTDOOR















Product No. 200

	•	loudot	110. 200		
Size	Size	(Quantity/Pric	e	Shipping Wt.
	Approx. in.	1-6	7-30	31+	(lbs)
18" x 27"	18 x 27				3
2' x 3'	23 x 35				5
3 x 4	35 x 45				8
3 x 5	35 x 58				11
3 x 8	35 x 96				17
3 x 10	35 x 116				20
3 x 12	35 x 142				24
3 x 16	35 x 189				32
3 x 20	35 x 236				40
4 x 6	45 x 69				16
4 x 8	45 x 96				21
4 x 10	45 x 116				26
4 x 12	45 x 142				31
4 x 16	45 x 189				41
4 x 20	45 x 236				51
6 x 8	70 x 95				32
6 x 12	70 x 142				48
6 x 16	70 x 189				63
6 x 20	70 x 236				79

Special sizes may be ordered in lengths up to 60' available in whole foot increments only.

Prices per Linear Foot (\$) - 60' Maximum Length

3' (35") Widths 4' (45") Widths 6' (70") Width

Mats up to 40' are standard Cleated Backing and available in Smooth Back and Anchor Safe Backing* on request. Mats over 40' are available only in Smooth Back.

*Note: Anchor Safe Backing available with a 30% upcharge.

This backing is .100 mil thick Nitrile rubber. Shipping weight is 11b per sq ft.



WATERHOG™ FASHION

Product No. 280								
Size	Size Approx. in.	Q	uantity/Pric	Shipping Wt.				
		1-6	7-30	31+	(lbs)			
18" x 27"	18 x 27				3			
2' x 3'	23 x 35				5			
3 x 4	35 x 45				8			
3 x 5	35 x 59				11			
3 x 8	35 x 96				17			
3 x 10	35 x 116				20			
3 x 12	35 x 142				24			
3 x 16	35 x 189				32			
3 x 20	35 x 235				40			
4 x 6	45 x 69				16			
4 x 8	45 x 96				21			
4 x 10	45 x 116				26			
4 x 12	45 x 142				31			
4 x 16	45 x 189				41			
4 x 20	45 x 235				51			
6 x 8	70 x 95				32			
6 x 12	70 x 142				48			
6 x 16	70 x 189				63			
6 x 20	70 x 235				79			

Special sizes may be ordered in lengths up to 60' available in whole foot increments only.

Prices per Linear Foot (\$) - 60' Maximum Length

3' (35") Widths	4' (45") Widths	6' (70") Widths
-----------------	-----------------	-----------------

Mats up to 40' are standard Cleated Backing and available in Smooth Back and Anchor Safe Backing* on request. Mats over 40' are available only in Smooth Back.

*Note: Anchor Safe Backing available with a 30% upcharge.
This backing is .100 mil thick Nitrile rubber. Shipping weight is 11b per sq ft.